

### **OBESITY TAMESIDE**

#### **RECEPTION**

# Legend Tameside Reception Obesity 0.0% - 5.0% 5.0% - 10.0% 10.0% - 15.0% 20.0% - 20.0% 20.0% - 25.0% 25.0% - 30.0% 30.0% - 35.0% 35.0% - 40.0%



#### YEAR 6



Tameside Year 6 Obesity



10.0 10.0

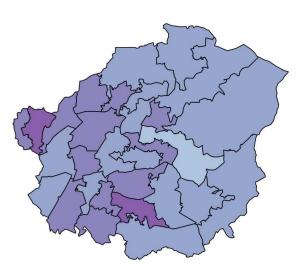


15.0% - 20.0% 20.0% - 25.0%

#### 25.0% - 30.0% 25.0% - 30.0%

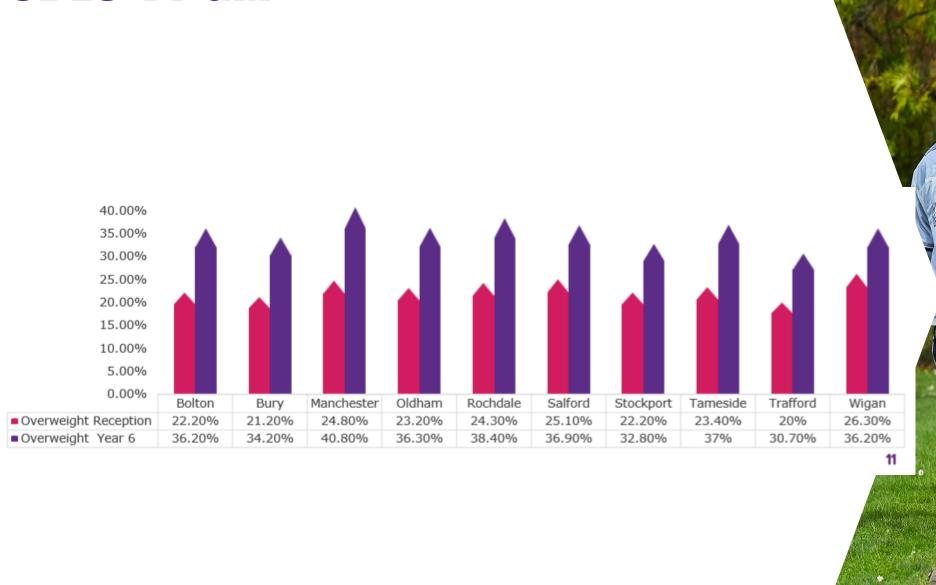
30.0% - 35.0%

35.0% - 40.0%





### **OBESITY GM**



# DISABILITY & MENTAL WELLBEING TAMESIDE

20.9%

Of people in Tameside with a long term disability or health condition, compared to 17.6% in England and 19.43% in Greater Manchester.

5.6%

Of people in Tameside have low worthwhile, compared to 3.6% of people in England.

24.2%

Of people in Tameside have high levels of anxiety, compared to 19.9% in England.

10.6%

Of people in Tameside have low happiness, compared to 8.5% of people in England.

6.1%

Of people in Tameside have low satisfaction, compared to 4.5% in England.







#### **HOW MANY ORGANISATIONS IN THE VCSE SECTOR?**

There are an estimated 15,890 organisations in GM, 77% are micro organisations with an income below £10,000

1,167 ORGANISATIONS IN TAMESIDE (270 REGISTERED)

**68% MICRO ORGANISATIONS** 

**26,000 VOLUNTEERS** 

1,300 FTE PAID STAFF

1.5 MILLION INTERVENTIONS

**34% IN SPORT AND LEISURE** 

**54% PLAN OR ARE WORKING WITH THE VCSE SECTOR** 



# ORGANISATIONS IDENTIFYING TAMESIDE AS KEY AREA:

35 per cent identified Ashton St Peter's as a main focus of their work. The next two most common wards were Ashton St. Michael's (28 per cent) and Ashton Hurst (25 per cent).

The four wards which were a main focus for the lowest proportions of Tameside organisations were:

- Denton West (ten per cent)
- Stalybridge South (ten per cent)
- Hyde Godley (eight per cent)
- Longdendale (seven per cent).

Map 4.1: Percentage of organisations that identify Tameside's wards as a main focus of their work



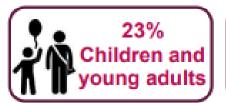
Source: Tameside State of the VCSE sector survey 2016/17

ase: 72

#### WHO BENEFITS FROM THIS WORK?













10% Disabled people 10%
People with mental health problems

9% Unemployed people

#### **TAMESIDE**

**38% EVERYONE** 

**28% CHILDREN & YOUNG PEOPLE** 

**16% OLDER PEOPLE** 

15% WOMEN & 14% MEN

**9% PEOPLE WITH MENTAL HEALTH PROBLEMS** 

**7% PEOPLE WITH A DISABILITY** 

**6% PEOPLE WITH LEARNING DISABILITIES** 

**9% LONE PARENTS & FAMILIES** 

**6% UNEMPLOYED** 





**20% LOCAL VCSE** 

19% COMMUNITY/ NEIGHBOURHOOD

**3% SOCIAL ENTERPRISE** 

**6% COMMUNITY CENTRE/ VILLAGE HALL** 

**9% FAITH GROUP** 

**10% SPORTS CLUB** 

**9% LOCAL BRANCH OR NATIONAL** 



#### WHERE DO THESE ORGANISATIONS WORK?



GM







**TAMESIDE** 

**46% HEALTH AND WELLBEING** 

**33% COMMUNITY DEVELOPMENT** 

**34% SPORT AND PHYSICAL ACTIVITY** 

24% EDUCATION, TRAINING AND RESEARCH

14% ARTS, HERITAGE AND CULTURE

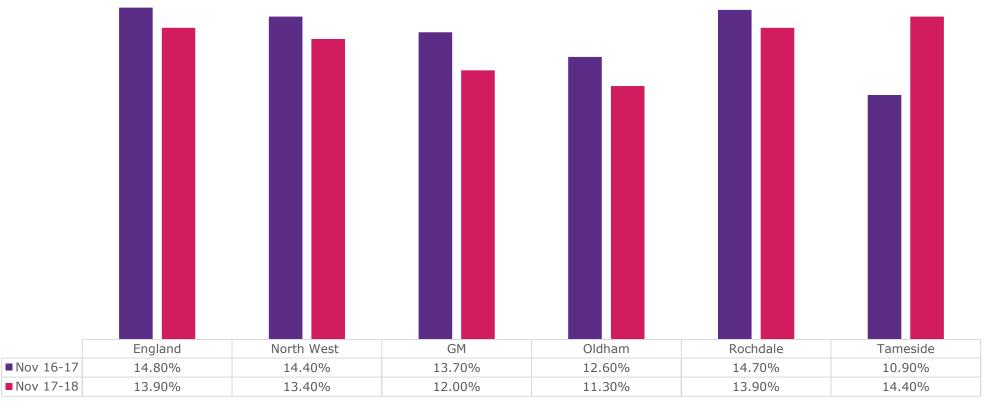
**9% ENVIRONMENT** 

**10% RELIGIOUS** 



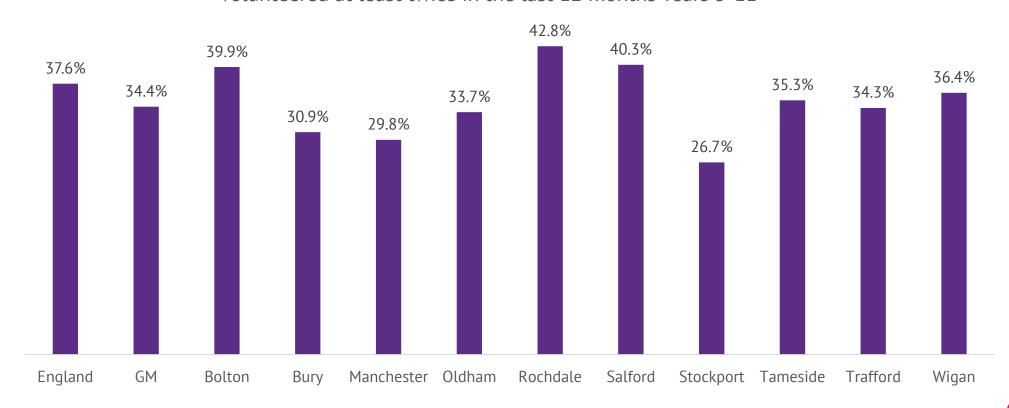


## **VOLUNTEERING — ACTIVE LIVES**



# **VOLUNTEERING – ACTIVE LIVES**

Volunteered at least twice in the last 12 months Years 5-11



**KEY POINTS** 

#### **INACTIVE COHORTS**

Across Tameside inactivity is higher than GM in many MSOAs and higher than England in most other MSOAs. 34% of the Focus is on Sport and Leisure and compared to 12% in GM, 14.4% of Tameside volunteer in sport, according To the Active Lives survey.

#### **LONG TERM HEALTH CONDITIONS/ DISABILITY**

20.9% of people in Tameside have a long term health condition or disability, compared to 17.6% in England and 19.43% in GM. People with long term health conditions are more likely to Informally Volunteer. 24.2% of Tameside residents have High anxiety, only 9% of people who Benefit from the VCSE sector have poor mental health.

#### **HYDE/ GODLEY AREA FOCUS**

The lowest proportion of organisations focus on this area (8%). This area has high inactivity and high levels of obesity at the end of year 6. This is an area high in inequalities, with few organisations operating in this area.